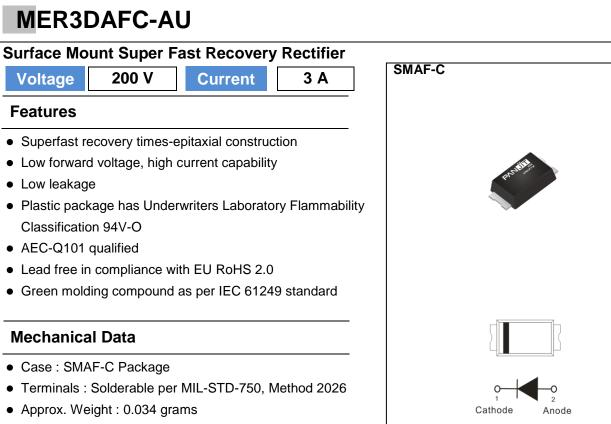


Voltage

Features

Low leakage

MER3DAFC-AU



Maximum Ratings and Thermal Characteristics (T_A = 25 °C unless otherwise noted)

PARAMETER	SYMBOL	LIMIT	UNITS		
Maximum Repetitive Peak Reverse Voltage		Vrrm	200	V	
Maximum RMS Voltage	Vrms	140	V		
Maximum DC Blocking Voltage	V _{DC}	200	V		
Maximum Average Forward Current		IF(AV)	3	А	
Peak Forward Surge Current : 8.3 ms Single Half Sine- Wave Superimposed On Rated Load		IFSM	75	А	
Typical Junction Capacitance Measured at 1 MHZ And Applied $V_R = 4 V$		CJ	31	pF	
	(Note 1)	Reja	150	°C/W	
Typical Thermal Resistance	(Note 2)	Rejc	23		
	(Note 2)	Rejl	20		
Operating Junction Temperature Range		TJ	-55~175	°C	
Storage Temperature Range		Tstg	-55~175	°C	

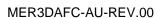


MER3DAFC-AU

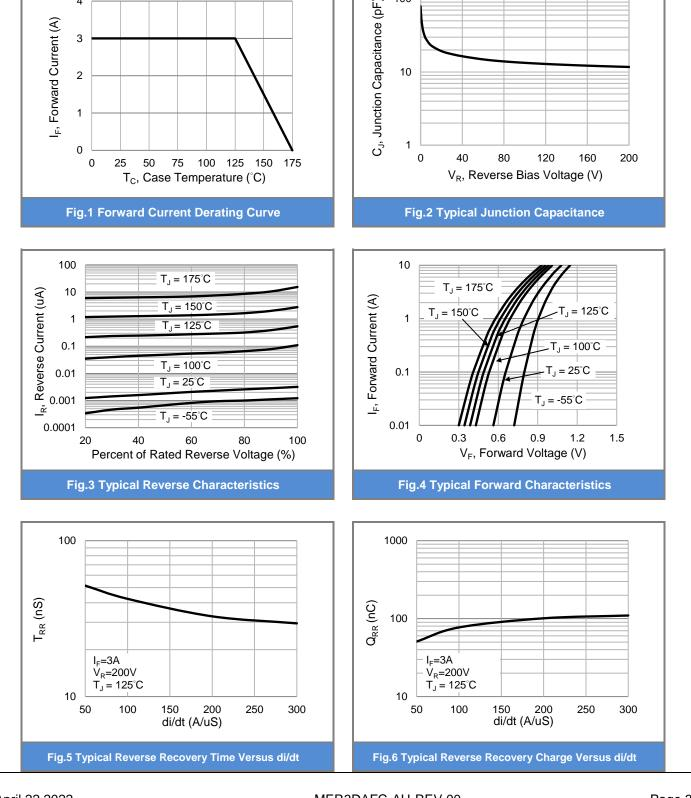
PARAMETER	SYMBOL	TEST CONDITION	MIN.	TYP.	MAX.	UNITS	
Forward Voltage	VF	I⊧ = 1 A, TJ = 25 °C	-	0.79	-	V	
		I _F = 2 A, T _J = 25 °C	-	0.85	-	V	
		I _F = 3 A, T _J = 25 °C	-	-	0.95	V	
		I _F = 1 A, T _J = 125 °C	-	0.65	-	V	
		I _F = 2 A, T _J = 125 °C	-	0.73	-	V	
		I _F = 3 A, T _J = 125 °C	-	0.78	-	V	
Reverse Current	I _R	V _R = 160 V, T _J = 25 °C	-	3	-	nA	
		V _R = 200 V, T _J = 25 °C	-	-	1		
		V _R = 200 V, T _J = 125 °C	-	-	50	uA	
Reverse Recovery Time	T _{RR}	$I_F = 0.5 A$, $I_R = 1 A$,		-	35	ns	
		I _{RR} = 0.25 A, T _J = 25 °C	-				
Reverse Recovery Time	T _{RR}	I _F = 3 A, V _R = 200 V	-	20	-	ns	
Peak Recovery Current	IRRM	di/dt = 300 A/uS	-	4.6	-	А	
Reverse Recovery Charge	Q _{RR}	TJ = 25 ℃	-	52	-	nC	
Reverse Recovery Time	T _{RR}	I _F = 3 A, V _R = 200 V	-	30	-	ns	
Peak Recovery Current	I _{RRM}	di/dt = 300A/uS	-	6.9	-	А	
Reverse Recovery Charge	Q _{RR}	T _J = 125 °C	-	110	-	nC	

NOTES :

- 1. Mounted on a FR4 PCB, single-sided copper, standard footprint.
- 2. Mounted on a FR4 PCB, single-sided copper, with 100 cm² copper pad area.

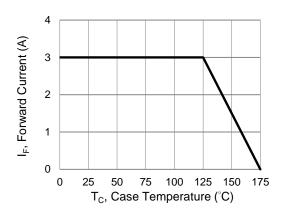


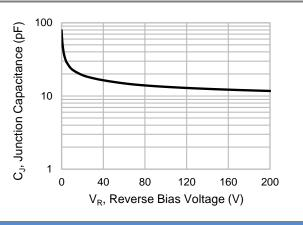




TYPICAL CHARACTERISTIC CURVES

MER3DAFC-AU







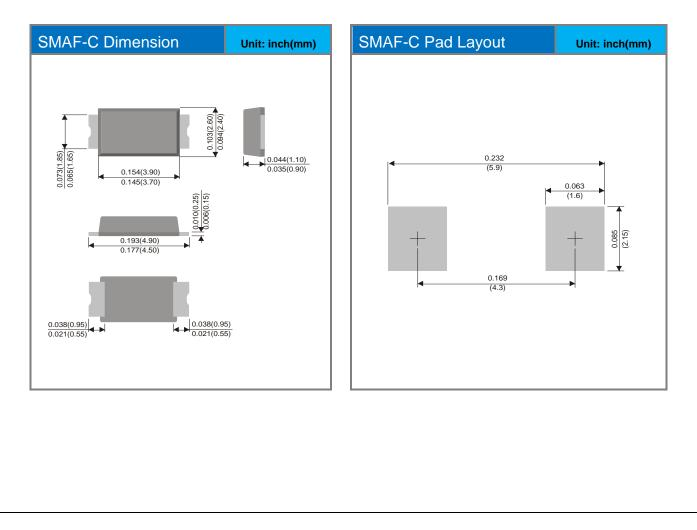


MER3DAFC-AU

Part No. Packing Code Version

Part No. Packing Code	Package Type	Packing Type	Marking	Version
MER3DAFC-AU_R1_007A1	SMAF-C	3K / 7" Reel	MER3D	Halogen free RoHS compliant

Packaging Information & Mounting Pad Layout





MER3DAFC-AU

Disclaimer

- Reproducing and modifying information of the document is prohibited without permission from Panjit International Inc..
- Panjit International Inc. reserves the rights to make changes of the content herein the document anytime without notification. Please refer to our website for the latest document.
- Panjit International Inc. disclaims any and all liability arising out of the application or use of any product including damages incidentally and consequentially occurred.
- Panjit International Inc. does not assume any and all implied warranties, including warranties of fitness for particular purpose, non-infringement and merchantability.
- Applications shown on the herein document are examples of standard use and operation. Customers are responsible in comprehending the suitable use in particular applications. Panjit International Inc. makes no representation or warranty that such applications will be suitable for the specified use without further testing or modification.
- The products shown herein are not designed and authorized for equipments relating to human life and for any applications concerning life-saving or life-sustaining, such as medical instruments, aerospace machinery et cetera. Customers using or selling these products for use in such applications do so at their own risk and agree to fully indemnify Panjit International Inc. for any damages resulting from such improper use or sale.
- Since Panjit uses lot number as the tracking base, please provide the lot number for tracking when complaining.