




# **PANJIT** International Inc.

## **Investor Relations**

Accountability



Customer Focus

Mutual Trust and Collaboration



st and ation Innovation Learning and Growth







- Introduce PANJIT
- Worldwide discrete market
- Consumer Electronic
- Automotive Market
- Research & development
- Q&A



**PANJIT GROUP** 

#### 無錫至極動能科技有限公司 Sumnergy Found Jun. 2017 Business Item: BMS, Battery Pack

PANJIT

SEMI

#### 環茂科技股份有限公司 PYNMAX Found Mar. 2000 Business Item Wafer Fabrication



<mark>強茂股份有限公司 PANJIT</mark> Found May. 1986 Business Item Discrete Device、Package / test

赞茂光學股份有限公司 MILDEX Found May. 2005 Business Item Touch Panel (Industry/ Military)

## PANJIT Sales office



# PANJIT Manufacturer





- Listed: TWSE : 2481 (IPO:2000)
- Headquarter : Kaohsiung, Taiwan
- Market Position
  - Global Diodes #7
  - Discrete company in Great China #1
- The Revenue
  - 2017 group revenue USD 391 Million, Operating profit USD 31 Million
  - Automotive segment USD 27 Million in 2017, Focusing in China Market.
  - Key account cover all major EMS, Automotive, Industry, LED and touch panel Client. Cover Taiwan, China, Korea, Japan, US and EMEA.

No.	2016		2017		
1	Vishay	10%	Vishay	11%	
2	Rohm	9%	Rohm	10%	
3	ON Semiconductor	7%	ON Semiconductor	8%	
4	Microsemi	7%	Infineon Technologies	7%	
5	Infineon Technologies	7%	Microsemi	7%	
6	NXP	6%	Diodes	6%	
7	STMicroelectronics	6%	PANJIT	<b>5%</b>	
8	Diodes	6%	STMicroelectronics	5%	
9	PANJIT	<b>5%</b>	Nexperia	4%	
10	Semtech	4%	Good-ark	4%	
	Others	33%	Others	33%	

• Global Diode Sales Ranking: #7 \* Diodes above 0.5 amps.

Excluding RF diode

## **Global Discrete Ranking**

PANJIT

SEMI CONDUCTOR

No.	2016		2017		
1	Infineon Technologies	13%	Infineon Technologies	14%	
2	ON Semiconductor	8%	ON Semiconductor	10%	
3	NXP	8%	Mitshubishi	6%	
4	Mitsubishi	6%	Nexperia	6%	
5	STMicroelectronics	6%	Rohm	6%	
6	Vishay	5%	Toshiba	5%	
7	Toshiba	5%	Vishay	5%	
8	Rohm	5%	STMicroelectronics	5%	
9	Renesas Electronics	4%	<b>Renesas Electronics</b>	4%	
10	Fuji Electric	3%	Fuji Electric	3%	
11	Diodes	3%	Diodes	3%	
12	Fairchild Semiconductor	2%	Microsemi	2%	
13	Microsemi	2%	AOS	2%	
14	Toyota	2%	PANJIT	2%	
15	PANJIT	2%	Shindengen Electric	2%	
16	Shindengen Electric	2%	Toyota	2%	
17	Denso	1%	Denso	1%	
18	IXYS	1%	IXYS	1%	
	Others	22%	Others	21%	

Global Discrete (includes of Diode, MOSFET, GBT, and etc.) Sales Ranking: #14
 Excluding RF diode
 Source: Gartner, 2018/4 8



#### IGBT Manufacturers Ranking by Voltage Range

	No.1	No.2	No.3	No.4	No.5
400V and Less	ON	infineon	TOSHIBA Leading Innovation >>>	life.augmented	ROHM
600-650V	infineon	ON		F- Fuji Electric	Life.augmented
1200V	infineon		F Fuji Electric	ON	life.augmented
1700V	infineon		Feiji Electric	HITACHI	
2500V-3300V		F- Fuji Electric	infineon	HITACHI	ABB
4500V and More		ABB	HITACHI	infineon	中国中车 CRRC

• The IGBT device industry is about to change. With a growing electric vehicle market, the power module is becoming an essentials of the value chain. After 2013, the Chinese market accounts for about one third of the global IGBT market, and the Chinese market is the key target for Panjit's future development.

#### Financial Highlight Consolidated Balance Sheet

PANJIT

SEMI CONDUCTOR

Unit: K' USD	2018 Q1	%	2017 Q1	%
Cash	55,902	8%	41,521	7%
Receivable	147,767	20%	113,134	18%
Stock	84,639	11%	59,916	10%
Total Asset	727,709	100%	627,632	100%
Short-term loans	76,012	10%	39,474	6%
Payable	75,050	9%	53,038	8%
Long-term loans	191,816	26%	194,559	31%
Total liabilities	459,054	62%	366,940	58%
Total equity	268,655	38%	260,692	42%
Net value of each share (NTD)	17.47		18.05	

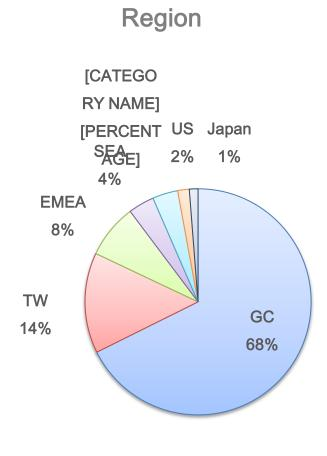
### **Financial Highlight**

PANJIT

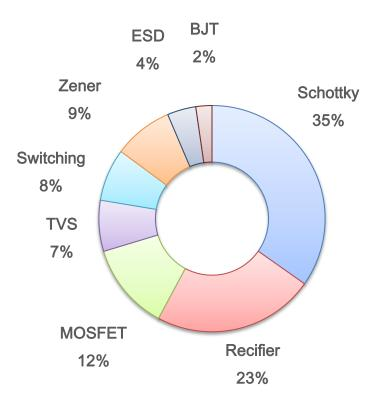
SEMI CONDUCTOR **Consolidated Statements of Comprehensive Income** 

Unit: K' USD	2018 Q1	%	2017 Q1	%	Diff
Diode Div.	82,162	87%	65,541	70%	16,621
Touch Panel Div.	10,501	11%	22,113	24%	-11,612
Solar Div.	1,800	2%	5,146	6%	-3,346
other	17	0%	187	0%	-170
Net Revenue	94,480	100%	92,987	100%	1,493
Gross profit	21,852	23%	20,368	22%	1,484
Operating expenses	13,583	13%	13,816	15%	-233
Operating profit (loss)	8,269	10%	6,552	7%	1,717
Net profit (loss) before tax	8,641	10%	7,846	8%	795
Tax	1,521	2%	1,236	1%	285
Net profit (loss) after tax	7,120	8%	6,610	7%	510
EPS (NTD)	0.6		0.34		0.26

## PANJE 2018 Q1 Discrete BU Revenue



Function



## PANJIE 2018 Q1 Discrete BU Financial Highlights



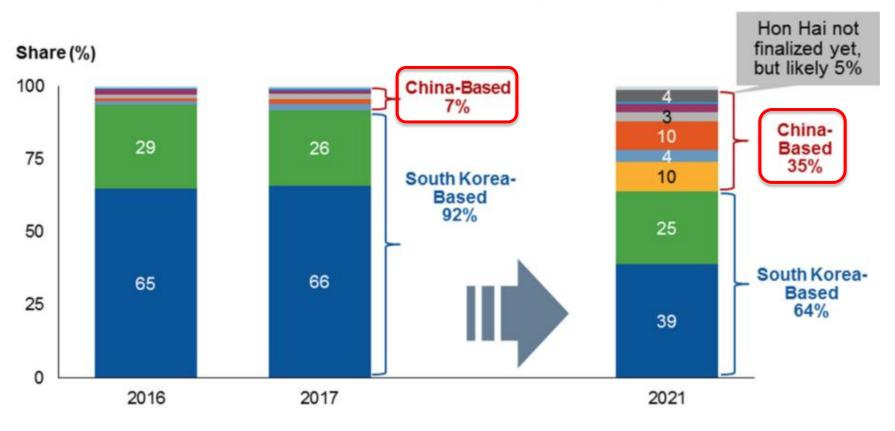
13



## **Consumer Electronic Market**



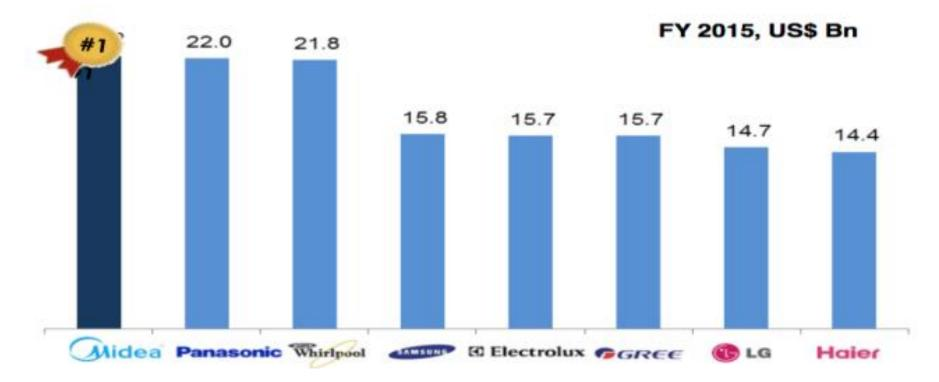
AMOLED Capacity Share by Maker, Worldwide, 2016-2021 SDC LGD LGD JV in China Tianma BOE Visionox EDO Truly CSOT AUO JDI



 Chinese AMOLED makers and foreigners relocating to China will be able to provide 35% worldwide AMOLED capacity by 2021



#### Global Consumer Appliances Player by Revenue



 The market for major household appliances is expected to reach \$28.1 billion by 2021. (Home Improvement Research Institute)

Source: J.D. Power., 2017/7; 東方證卷 Midea., 2017 16

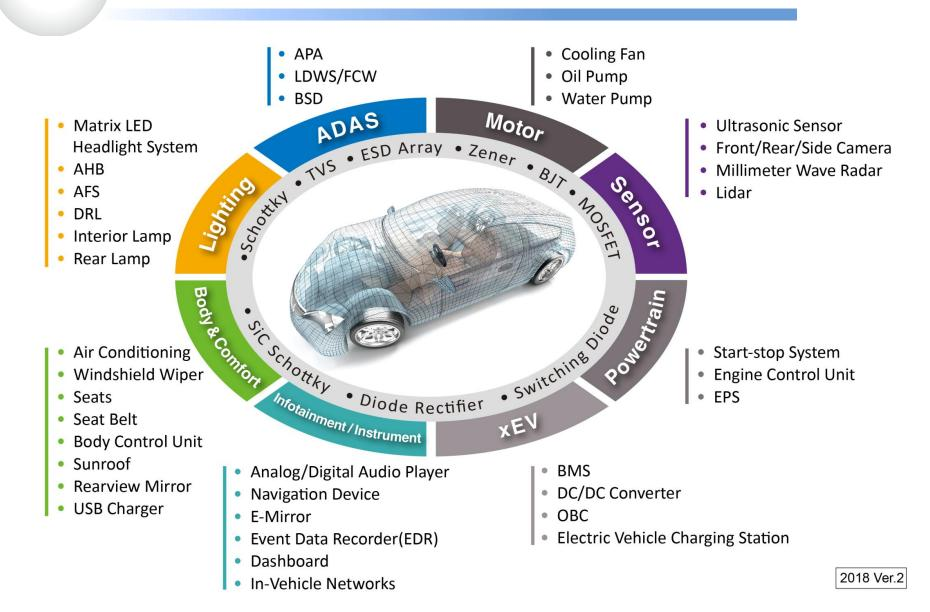


## **Automotive Market**

### Automotive System

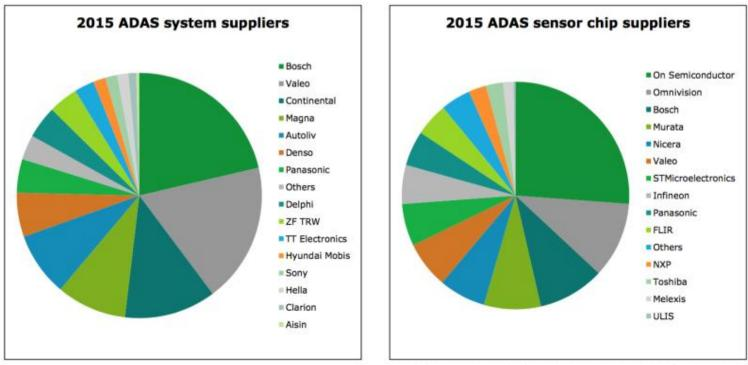
PANJIT

SEMI





- More than 50% of ADAS systems are supplied by 4 companies
  - > More than 50% of Sensors supplied in ADAS systems are manufactured by 4 companies with the largest CIS sensor company not in the top 10




\*includes image sensors, radar transceivers, ultrasonic and infrared sensors



### **Automotive Seating Market**



	2017 Estimated Market Size	Lear <u>Share</u>
SEAT STRUCTURES	\$19.9B	9%
SEAT COVERS Leather 🕢 Fabric	\$11.6B \$3.8B \$2.6B	17% 30% 17%
SEAT COMFORT Heat / Cool 🔗 Lumbar / Massage	<b>\$1.8B</b> \$1.0B \$0.8B	N/A
SEAT ELECTRONICS	) \$2.3B \$6.4B	9% 6%





### Automotive Lighting







Headlamps



**Signal Lamps** 



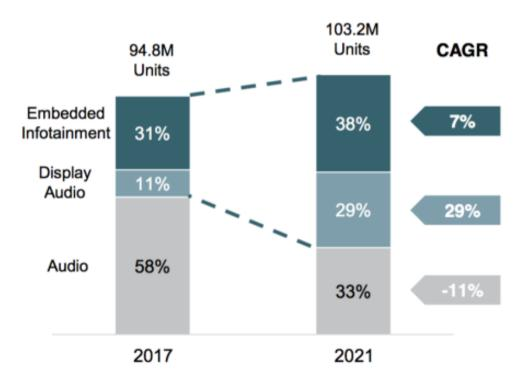
Electronics



**2 Wheeler Lighting** 



#### Audio/Infotainment Market Trends



- Display Audio with CarPlay and Android Auto is fastest-growing segment
- HTML5 and Android expected to be key technologies for Embedded Infotainment
- Audio systems remain relevant in emerging market

## PANJIE Automotive Audio / Infotainment



SmartCore™

- Drives ECU consolidation and reduces cost to OEMs
- First tier 1 to deliver solution launching in early 2018
- Four OEM customers adopting this technology



#### Infotainment Solutions

- Developer friendly platform using HTML5 enables third-party applications
- AllGo acquisition complements display audio capabilities
- Highly secure and over the air upgradeable



#### Autonomous Driving

- Open development of AI based autonomous solution
- Complete suite of hardware and software tools for rapid development
- Launch technology platform at CES 2018



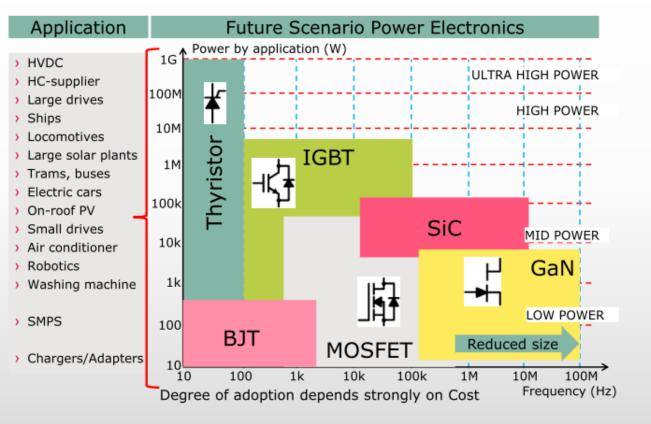
#### Automotive TMPS



- Tire pressure monitoring system (TPMS)
- Cars are all equipped with 4 TPMS



## **Research & Development**



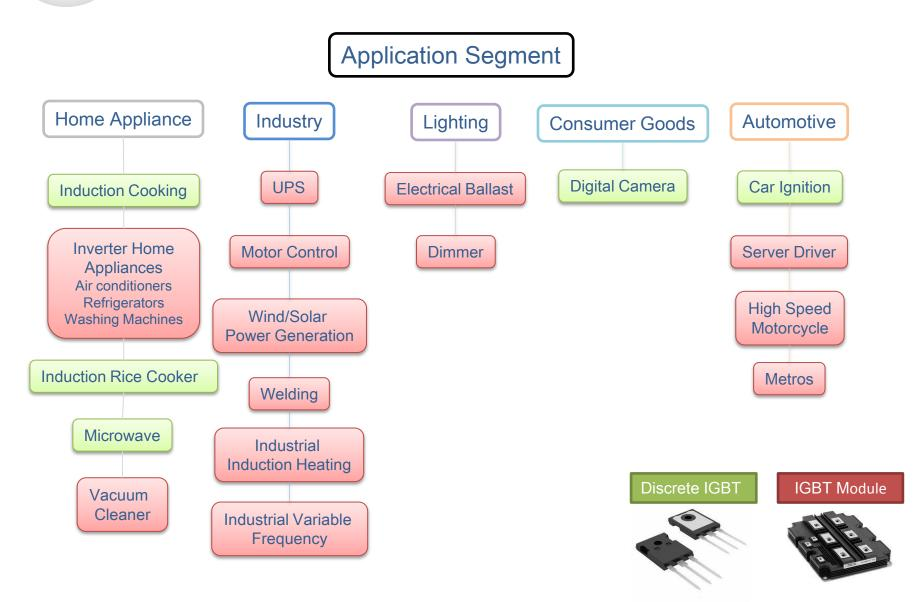
#### Report covers

- IGBTs
- MOSFETs
- GaN
- SiC
- Controllers
- Passives

### Detailed discussion of

- Market Drivers
- Key Metrics
- Trends
- Challenges

# IGBT - Application



# Thank you

